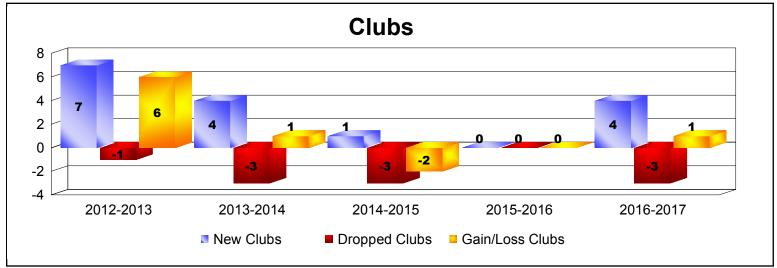
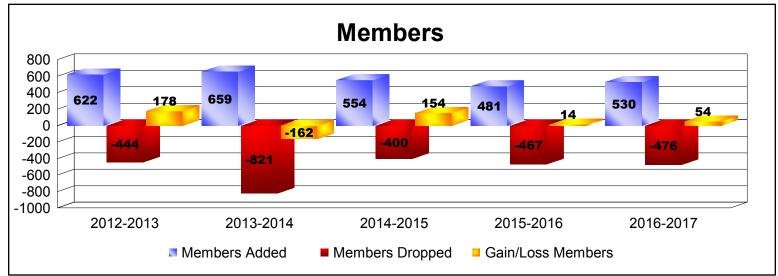
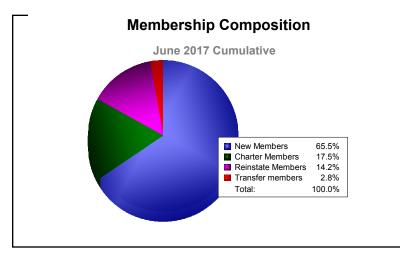
District 317 D

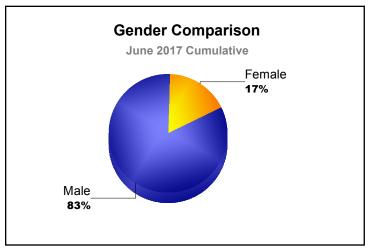
As of June 2017 Cumulative

Year	New Clubs	Dropped Clubs	Gain/ Loss Clubs	New Members	Charter Members	Reinstate Members	Transfer Members	Total Member Added	Total Members Dropped	Gain/ Loss Members
2012-2013	7	-1	6	343	198	74	7	622	-444	178
2013-2014	4	-3	1	355	139	156	9	659	-821	-162
2014-2015	1	-3	-2	504	25	19	6	554	-400	154
2015-2016	0	0	0	427	19	27	8	481	-467	14
2016-2017	4	-3	1	347	93	75	15	530	-476	54
Average	3	-2	1	395	95	70	9	569	-522	48









MBR0065 Page 1 of 1 7/21/2017 12:51:26PM